The Name of Quality and Design

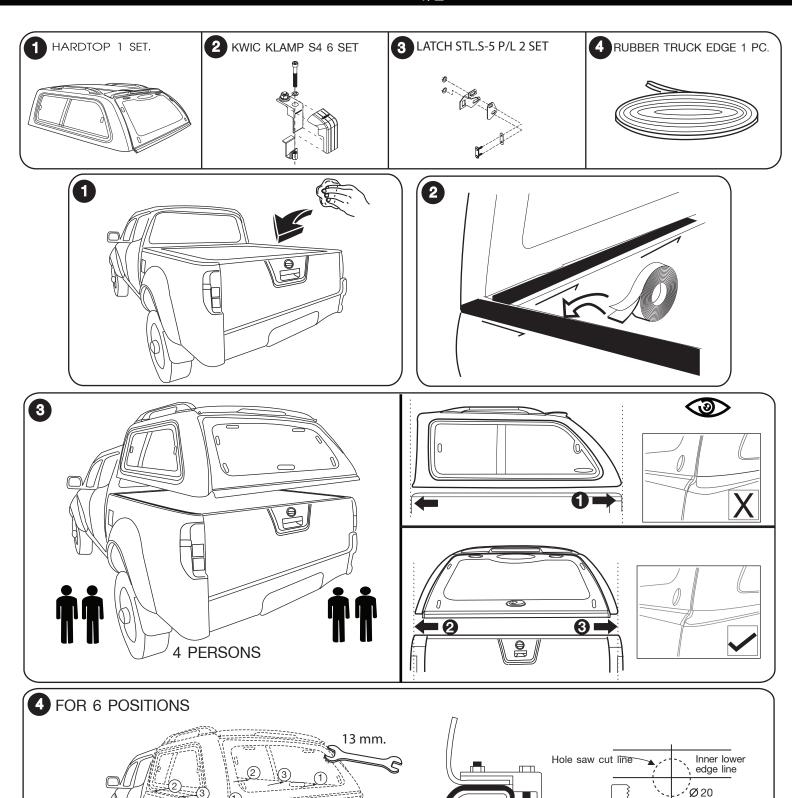
INSTALLATION MANUAL

MODEL: S560

NISSAN NAVARA D/CAB

INSTALLATION S-560N

1/2



HOLE SAW Ø 20

In case of having bed linner, the bed liner

same level of truck's inner low edge

must be drilled with a hole saw 20 mm. at the



The Name of Quality and Design

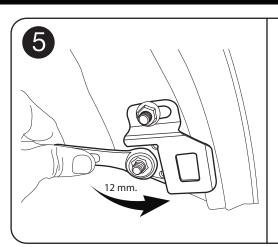
INSTALLATION MANUAL

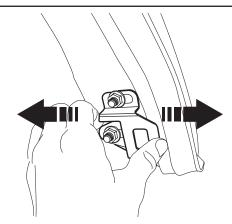
MODEL: S560

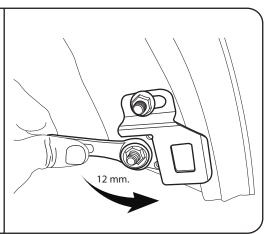
NISSAN NAVARA D/CAB

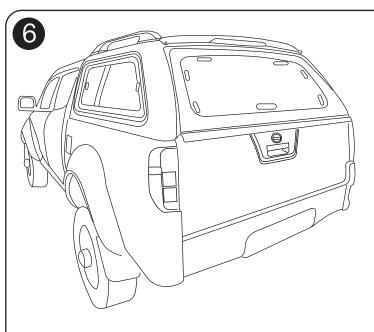
INSTALLATION S-560N

2/2









Installation manual for hardtop

- 1. Clean all around truck edge.
- 2. Place the rubber truck edge on the truck all around.
- 3. Place the hardtop on the edge of truck bed box and arrange left and right.
- 4. Klamp 6 position of Kwick Klamp
- 5. Adjust latch R/L for matching with the rotary
- 6. Check all around hardtop

