

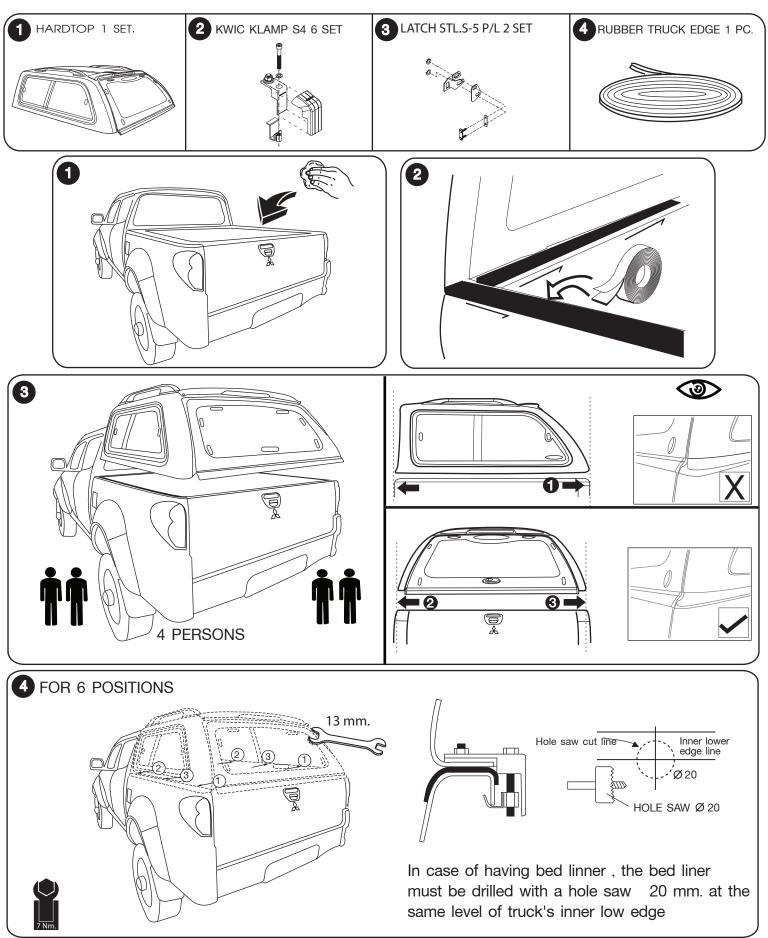
#### **INSTALLATION MANUAL**

**MODEL : S560** 

The Name of Quality and Design

INSTALLATION S-560N

MITSUBISHI TRITON D/CAB



1/2



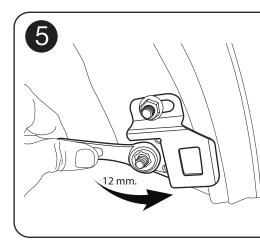
## The Name of Quality and Design

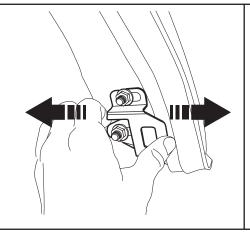
#### **INSTALLATION MANUAL**

**MODEL : S560** 

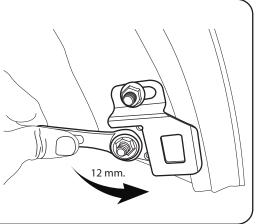
### MITSUBISHI TRITON D/CAB

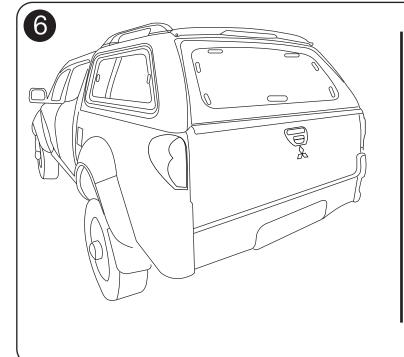
INSTALLATION S-560N





2/2





# Installation manual for hardtop

- 1. Clean all around truck edge.
- 2. Place the rubber truck edge on the truck all around.
- 3. Place the hardtop on the edge of truck bed box and arrange left and right.
- 4. Klamp 6 position of Kwick Klamp
- 5. Adjust latch R/L for matching with the rotary
- 6. Check all around hardtop

