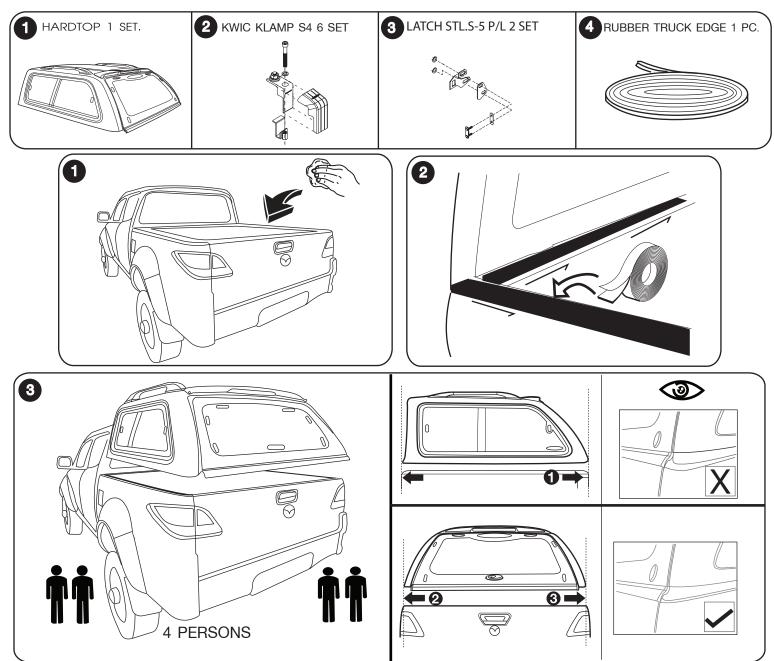
The Name of Quality and Design

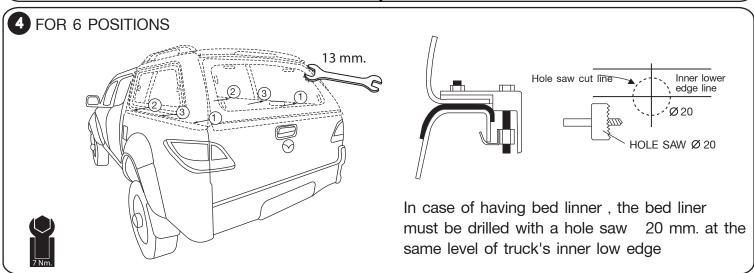
MODEL: S560

MAZDA BT 50 PRO D/CAB

INSTALLATION S-560N

1/2









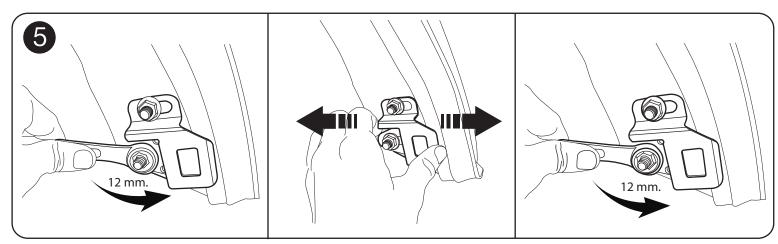
The Name of Quality and Design


MAZDA BT 50 PRO D/CAB

MODEL: S560

INSTALLATION S-560N

2/2





Installation manual for hardtop

- 1. Clean all around truck edge.
- 2. Place the rubber truck edge on the truck all around.
- 3. Place the hardtop on the edge of truck bed box and arrange left and right.
- 4. Klamp 6 position of Kwick Klamp
- 5. Adjust latch R/L for matching with the rotary
- 6. Check all around hardtop

